## TRICK-OR-TREAT CANDY CARDS



Finding innovative ways to market yourself during a holiday can help give you an advantage over the competition. Halloween provides the perfect situation to pass out something sweet and stay in front of those who matter the most.

## WHAT'S INCLUDED:

Page 2: Real Estate Candy Cards

Page 3: Financial Candy Cards

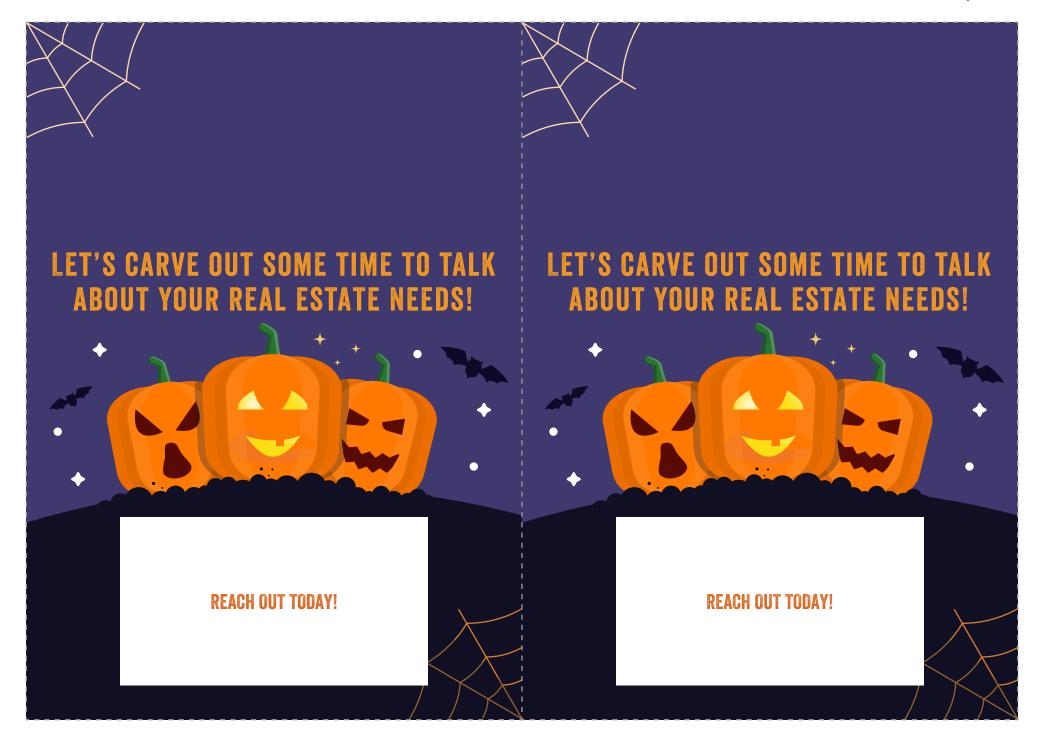
Page 4: General Business Candy Cards

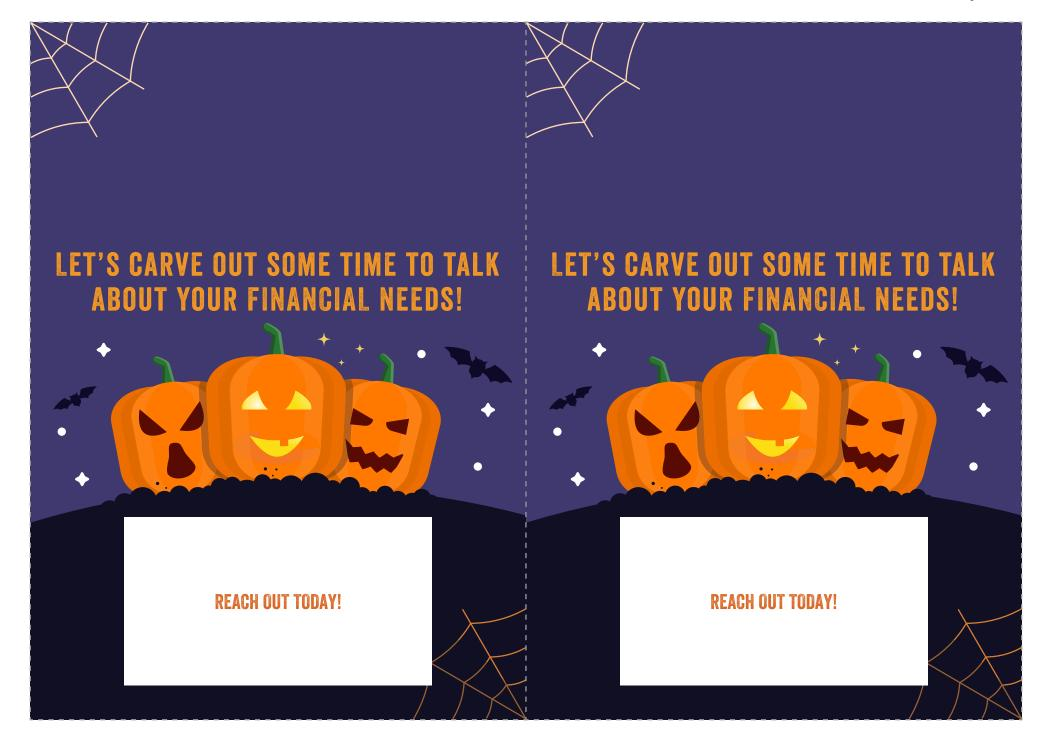
## **DIRECTIONS:**

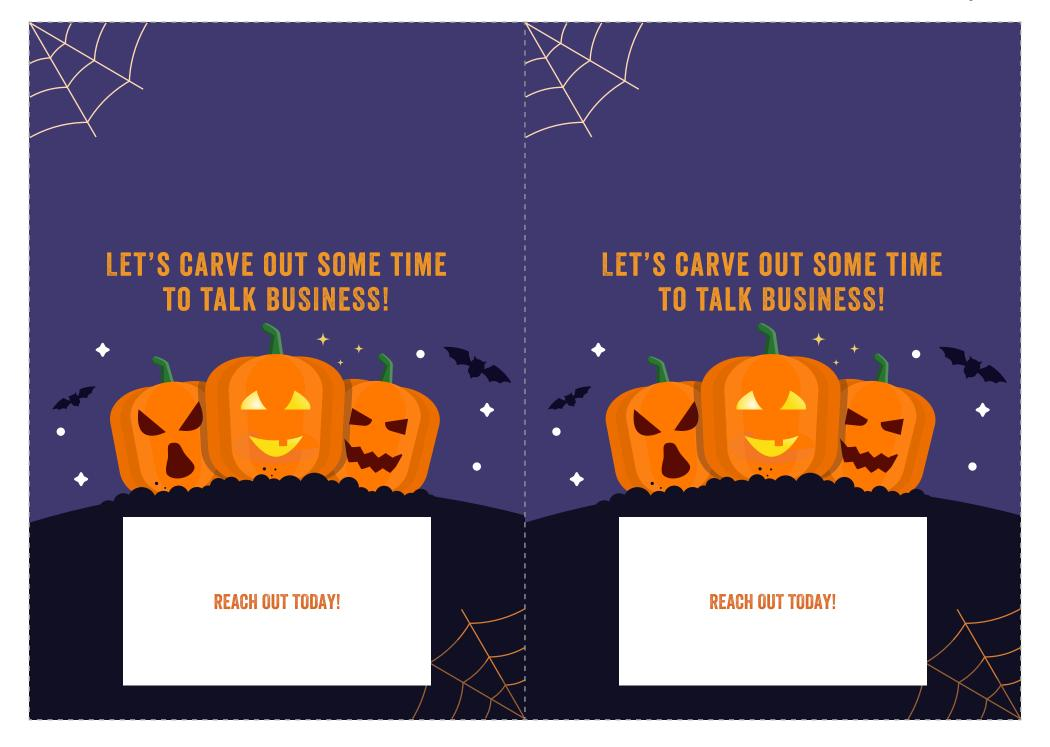
- 1. Simply print these cards out in your office, home, or at a local copy center on thick card stock paper. *Tip: make sure to print at 100% so everything fits well on the printable.*
- 2. Cut each card out. Tip: if you sent these to a copy center, ask them to cut them out for you!
- 3. Tape or glue your business card onto the front of the card so everyone knows who to contact when they are ready to use your business!
- 4. Tape a small piece of Halloween candy to the front of the card.
- 5. Give these to clients on pop-bys, in the mail, or as you see them in person on trick or treat night.



for more free printables and resources,
VISIT REMINDERMEDIA.COM/PRINTABLES









REGULARLY STAY TOP OF MIND WITH YOUR PAST CLIENTS BY GIFTING TO THEM YOUR OWN PERSONALLY BRANDED MAGAZINE!

Get your free digital sample of American Lifestyle magazine and see all six places that you can personalize with your contact info! personalized as a gift from you!

FREE PDF SAMPLE